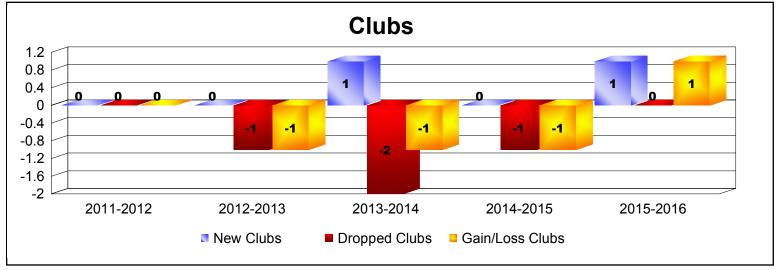
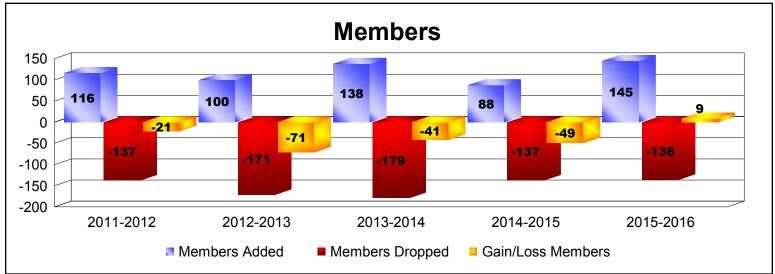
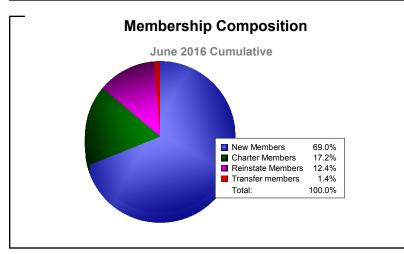
District 22 B

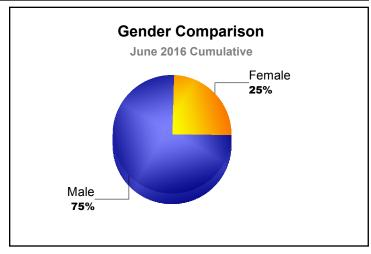
As of June 2016 Cumulative

Year	New Clubs	Dropped Clubs	Gain/ Loss Clubs	New Members	Charter Members	Reinstate Members	Transfer Members	Total Member Added	Total Members Dropped	Gain/ Loss Members
2011-2012	0	0	0	110	0	3	3	116	-137	-21
2012-2013	0	-1	-1	91	0	6	3	100	-171	-71
2013-2014	1	-2	-1	101	31	5	1	138	-179	-41
2014-2015	0	-1	-1	79	0	7	2	88	-137	-49
2015-2016	1	0	1	100	25	18	2	145	-136	9
Average	0	-1	0	96	11	8	2	117	-152	-35









MBR0065 Page 1 of 1 9/15/2016 10:41:32AM